

PROPERTY DETAILS

LOCATION Located on Spadina Ave, north of Adelaide St W. <u>CLICK HERE</u>

BUILDING DETAILS Second Floor: 1,200 SF

RENTAL RATE \$43.00 PSF/YR Semi-Gross

TERM 1-5 Years


POSSESSION Immediate


PROPERTY SUMMARY

- Destination 2nd floor retail or street front office
- High pedestrian traffic while being steps off Queen without Queen West rates
- Bright space with large bright windows
- Nearby parking and TTC via Spadina or Queen Streetcar

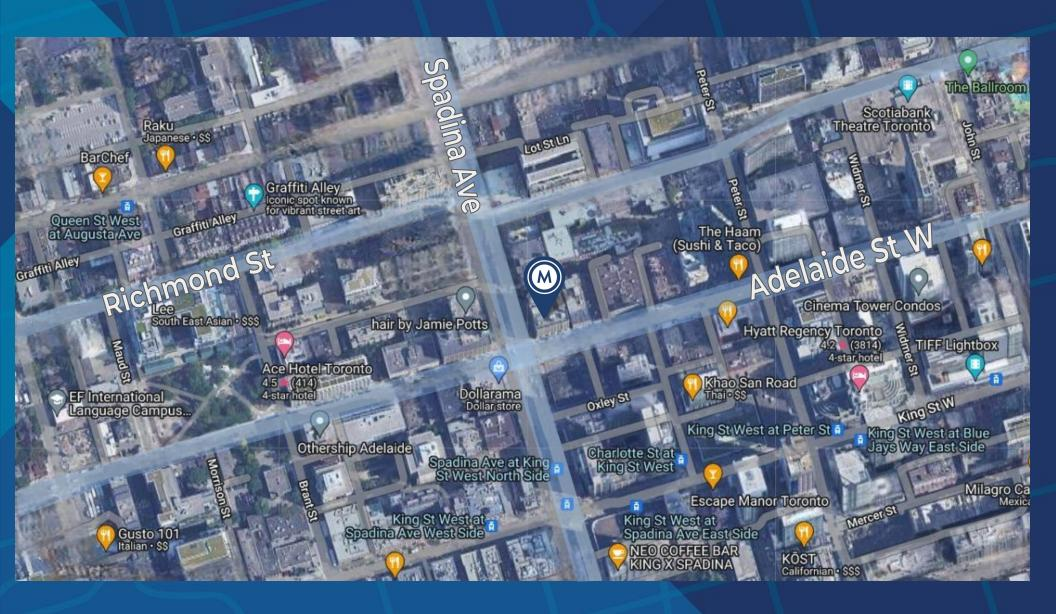








AREA MAP



CONNECTIVITY









TRANSIT SCORE OF 100

World-class public transportation





WALK SCORE OF 100

Daily errands do not require a car







CONTACT

TIM NOVAK

Senior Vice President 416.703.6621 x 246 tim.novak@metcomrealty.com

150 Beverley St | Suite 1 Toronto, ON | M5T 1Y5

416.703.6621

www.metcomrealty.com

The information contained herein has been gathered from sources deemed reliable. However, Metropolitan Commercial Realty Inc., Brokerage, its agents, or employees make no representations or warranties on the accuracy of said information. Prospective tenants and their agents are advised to independently verify any information provided herein. Metropolitan Commercial Realty Inc., Brokerage